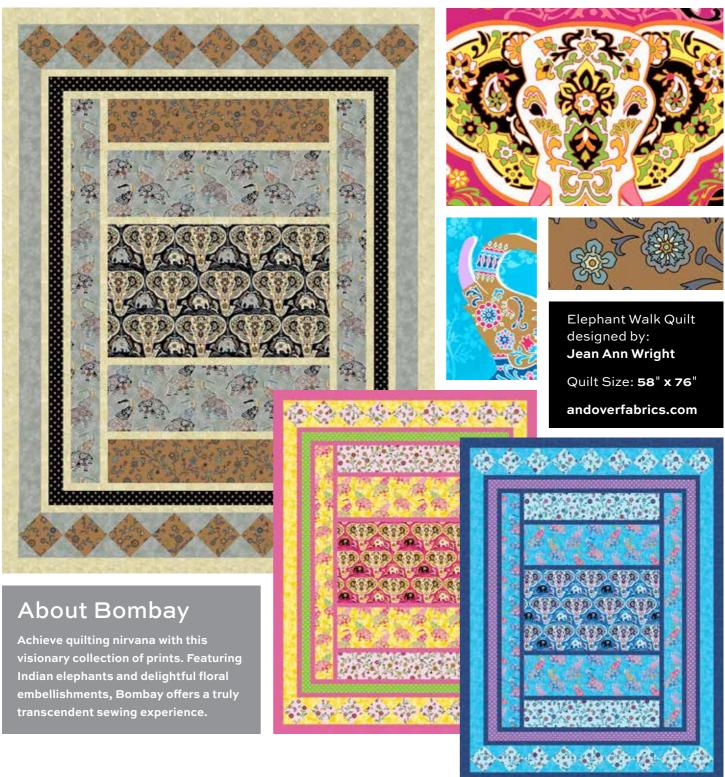
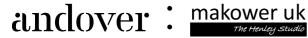
Bombay

BY SUITE 1500









Free Pattern Download Available

1384 Broadway New York, NY 10018 Tel. (800) 223-5678 • andoverfabrics.com

Elephant Walk Quilt



Introducing Andover Fabrics new collection: **BOMBAY** by Suite 1500 Quilt designed by Jean Ann Wright

Quilt finishes 58" x 76" 18 Blocks: 6" x 6"

Exotic prints inspired by eastern Indian textiles are the focus of this lovely quilt. Elephants, paisleys, and stylized florals in three color ways present several options for a quilt that is easy to stitch.

| | | Yardage | Black | Blue | Pink |
|-----------|----------|------------|---------|---------|---------|
| Fabric A | bsetting | 5∕8 yard | 8049-K | 8049-B | 8049-E |
| Fabric B | setting | 2 yards | 8050-KC | 8050-B | 8050-E |
| Fabric C | setting | 1 yard | 8051-KN | 8051-B | 8051-E |
| Fabric D | border | ½ yard | 8052-K | 8052-BP | 8052-E |
| Fabric E | border | 2 yards | 8053-KC | 8053-B | 8053-E |
| *Fabric F | sashes | 21/4 yards | 1867-L | 1867-B3 | 1867-E1 |
| Backing | | 3¾ yards | 8050-KC | 8050-B | 8050-E |

Cutting Directions

Note: Read assembly directions before cutting patches. All measurements are cut sizes and include 1/4" seam allowances. Borders and strips are cut the exact lengths required plus 1/4" seam allowances. WOF designates the width of fabric from selvedge to selvedge (approximately 42" wide).

- Fabric A Cut (1) rectangle 18½" x 30½", cut crosswise
- **Fabric B** Cut (2) borders $4\frac{1}{2}$ " x $52\frac{1}{2}$ ", cut lengthwise
 - Cut (2) rectangles $9\frac{1}{2}$ " x $30\frac{1}{2}$ ", cut crosswise
- **Fabric C** Cut (2) rectangles $6\frac{1}{2}$ " x $30\frac{1}{2}$ "

Cut (18) squares $6\frac{1}{2}$ " x $6\frac{1}{2}$ "

Fabric D Cut (2) side borders $2\frac{1}{2}$ " x $54\frac{1}{2}$ ", cut crosswise and pieced

Cut (2) top/bottom borders 2½" x 46½", cut crosswise and pieced

Fabric E Cut (2) borders $3\frac{1}{2}$ " x $60\frac{1}{2}$ ", cut lengthwise

Cut (72) squares 3½" x 3½"

Fabric F Borders/sashes are listed in the order they are used in quilt.

Cut borders and sashes lengthwise.

Cut (4) sashes 1½" x 30½"

Cut (4) side borders 11/2" x 521/2"

Cut (2) t/b borders 11/2" x 421/2"

Cut (2) side borders 11/2" x 581/2"

Cut (2) t/b borders 1½" x 48½"

Cut (2) side borders $2\frac{1}{2}$ " x $72\frac{1}{2}$ "

Cut (2) t/b borders 2½" x 58½"

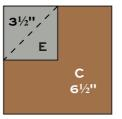
Cut (4) strips binding $2\frac{1}{2}$ " x 70", cut lengthwise

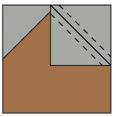
Backing Cut (2) panels 42" x 66", pieced to fit quilt top with overlap on all sides

Elephant Walk Quilt

Making the Quilt

1. Draw a diagonal line from corner to corner on the wrong side of each 3½" Fabric E square. Referring to Diagram 1, place a marked square on a Fabric C 6½" square, right sides together, aligning raw edges at the corner. Stitch on the drawn line; trim away and discard excess fabric. Press open. Repeat on the remaining corners, watching orientation of the sewing (Diagram 2). Make 18 blocks.








Diagram 1

Diagram 2

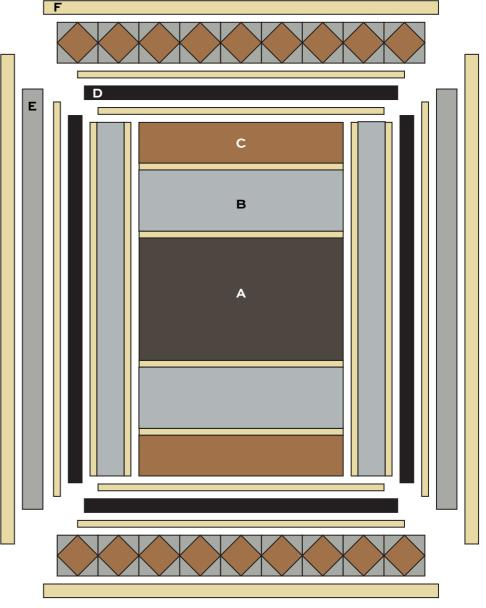
Block - Make 18

- 2. Referring to the Quilt Diagram, sew a 1½" x 30½" Fabric F sash to opposite sides of the Fabric A rectangle. Sew Fabric B rectangles to the top and bottom. Join Fabric F sashes to the top and bottom, and then join Fabric C rectangles to top and bottom. Press seam allowances toward the sashes.
- 3. Sew a Fabric F 52½" border to each side of a Fabric B border.

 Repeat. Sew borders to sides of quilt. Sew Fabric F 42½" borders to top and bottom.
- **4.** Sew Fabric D 54½" borders to the sides. Join Fabric D 46½" borders to the top and bottom.
- **5.** Join Fabric F 58½" borders to the sides and 48½" borders to top and bottom.
- **6.** Sew Fabric E borders to the sides. Join 9 blocks to make a block border. Repeat. Sew to the top and bottom of the quilt.
- 7. Join Fabric F 72½" borders to the sides. Join 58½" borders to the top and bottom.

Finishing the Quilt

8. Layer the quilt with batting and backing and baste. Quilt in the ditch around borders and block patches. Quilt around the printed motifs in the rectangles. Bind to finish the quilt.



Quilt Diagram

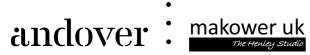
Bombay

BY SUITE 1500





All fabrics are used in quilt pattern. Fabrics shown are 25% of actual size.



Free Pattern Download Available

1384 Broadway New York, NY 10018 Tel. (800) 223-5678 • andoverfabrics.com