
## **Downton Abbey**®

FABRICS BY KATHY HALL











Edith's Grand Entrance Quilt Design: **Tiffany Hayes** 

Quilt Size: 72" x 96"

andoverfabrics.com

### About Downton Abbey®

In addition to the women's fabric collections, we've also included four additional patterns that are unmistakably Downton. Each companion print is colored to complement and tie together the women's collections, and sets the scene for each character, just as Downton Abbey does.

Downton™ and Downton Abbey®. ©2013 Carnival Film & Television Limited. All Rights Reserved.





#### Free Pattern Download Available

1384 Broadway New York, NY 10018 Tel. (800) 223-5678 • andoverfabrics.com

## **Edith's Grand Entrance**



Introducing Andover Fabrics new collection: **Downton Abbey®**Quilt design by Tiffany Hayes • http://www.needleinahayesstack.biz

Quilt finishes 72" x 96" Block size: 12" square

#### **Cutting Directions**

Note: Read assembly directions before cutting patches. All measurements are cut sizes and include 1/4" seam allowances. WOF designates the width of fabric from selvedge to selvedge (approximately 42" wide).

**Fabric A** Cut (4) side borders 2½" x 84½"

Cut (4) top/bottom borders 2½" x 72½"

Cut (51) rail fence strips 2½" x 12½"

Fabric B Cut (2) side borders 2½" x 84½"
Cut (2) top/bottom borders 2½" x 72½"
Cut (51) rail fence strips 2½" x 12½"
Cut (54) squares 5¼", cut in half
diagonally twice

Fabric C Cut (3) 131/4" squares, cut in half diagonally twice
Cut (9) 51/4" squares, cut in half diagonally twice

Fabric D Cut (3) 131/4" squares, cut in half diagonally twice
Cut (9) 51/4" squares, cut in half diagonally twice
Cut (9) strips 21/2" x WOF for binding

Fabric E Cut (2) 131/4" squares, cut in half diagonally twice
Cut (5) 51/4" squares, cut in half diagonally twice


Fabric F Cut (2) 131/4" squares, cut in half diagonally twice
Cut (5) 51/4" squares, cut in half diagonally twice

**Backing** Cut yardage in half, piece to fit quilt top with overlap on all sides

Fabric Requirements			
		Yardage	Fabric
Fabric A	squares	2½ yards	7390-P
Fabric B	squares	31/4 yards	7330-OGL
Fabric C	squares	³⁄₄ yard	7327-O
Fabric D	squares, binding	$1\frac{1}{2}$ yards	7327-B
Fabric E	squares	5/8 yard	7328-OG
Fabric F	squares	5% yard	7328-B
Backing		6 yards	7329-0

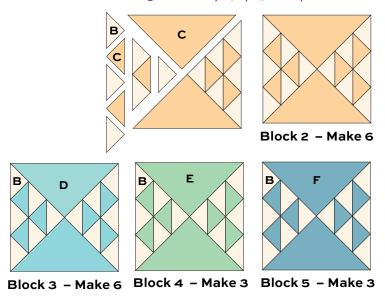
#### **Making the Quilt**

**1.** Combine 3 Fabric A and 3 Fabric B strips as shown. Make 17 Block 1 Rail Fence blocks.



Block 1 - Make 17

2. Combine 3 Fabric C triangles and 6 Fabric B triangles to make 2 pieced triangle units. Sew B/C triangle units to large Fabric C triangles to make block halves. Join the 2 halves to make a block. Make the number of blocks shown using Fabrics D/B, E/B, and F/B.

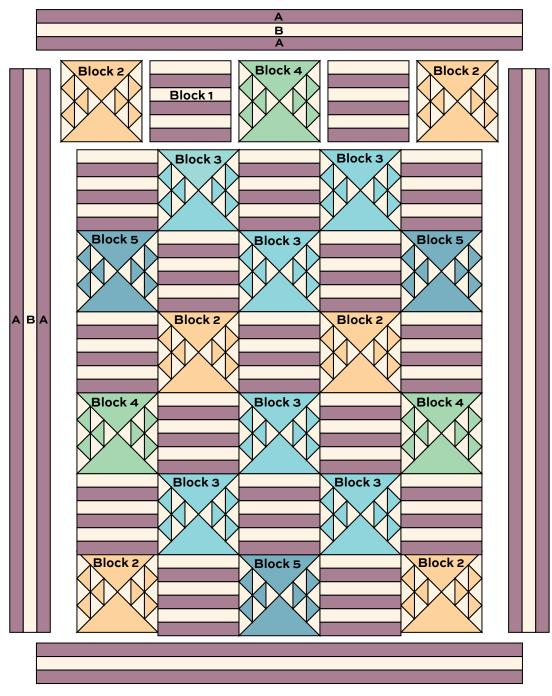


#### **Edith's Grand Entrance Quilt**

- **3.** Refer to Quilt Assembly Diagram for placement of blocks and sew together into rows as shown.
- **4.** Sew two 2½" x 84½" Fabric A border strips to opposite sides of a 2½" x 84½" Fabric B border strip. Repeat. Sew borders to the sides of the guilt.
- **5.** Sew two 2½" x 72½" Fabric A border strips to opposite sides of a 2½" x 72½" Fabric B border strip. Repeat. Sew borders to top and bottom of the quilt.

#### Finishing the Quilt

**6.** Layer the quilt with batting and backing and baste. Quilt as desired. Bind to finish the quilt.



**Quilt Assembly Diagram** 

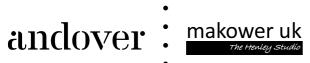
# **Downton Abbey**®



The Women's



\*Indicates fabrics used in quilt pattern. Fabrics shown are 30% of actual size.



#### Free Pattern Download Available

1384 Broadway New York, NY 10018 Tel. (800) 223-5678 • andoverfabrics.com