Downton Abbey®

a

Table Talk Quilt Design: **Jean Ann Wright**

FABRICS BY KATHY HALL


Quilt Size: 52" x 66"

andoverfabrics.com

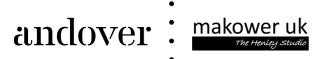




Based on the small prints that Mrs. Patmore, Daisy, Ivy, and other house staff wear. They're unassuming prints, which add a little color to what would otherwise be a life of uniformed servitude. Tiny prints, little plaids, stripes. Not overly bold; the colors reflect the Downstairs lifestyle in that they have their own somewhat muted sensibility.



Downton™ and Downton Abbey®. ©2014 Carnival Film & Television Limited. All Rights Reserved.



Free Pattern Download Available

1384 Broadway New York, NY 10018 Tel. (800) 223-5678 • andoverfabrics.com

Table Talk

Introducing Andover Fabrics new collection:

Downton Abbey® – The Downstairs by Kathy Hall

Quilt design by Jean Ann Wright

Quilt finishes 52" x 66" 12 Blocks: 12" x 12"

Muted, dainty prints are used for this traditional throw-size quilt based on the Chimney Sweep block, popular in the 1920s and 1930s. The choice of blocks is appropriate since the fabric line honors the characters of Downton Abbey who work below stairs to serve the Crawley family in this most popular Masterpiece Classic television production.

Cutting Directions

Note: Read assembly directions before cutting patches. All measurements are cut sizes and include $\frac{1}{4}$ " seam allowances. A fat $\frac{1}{4}$ is an 18" x 21"-22" cut. Borders are cut the exact lengths required plus $\frac{1}{4}$ " seam allowances. WOF designates the width of fabric from selvedge to selvedge (approximately $\frac{4}{2}$ " wide).

Fabric A	Cut (2) borders $2\frac{1}{2}$ " x $54\frac{1}{2}$ ", cut lengthwise
	Cut (2) borders 21/2" x 441/2", cut lengthwise
	Cut (17) sashes 2½" x 12½"

Fabric B	Cut (2) borders $4\frac{1}{2}$ " x $58\frac{1}{2}$ ", cut lengthwise
	Cut (2) borders $4\frac{1}{2}$ " x $52\frac{1}{2}$ ", cut lengthwise
	C-+ (C)

Cut (6) squares 2½"

Fabric C	Cut (6) strips 2 ¹ / ₄ " x WOF for binding
	Cut patches for 3 blocks (see 3 Brights list)

a

Fabric Requirements					
		Yardage	Fabric		
Fabric A	border, sashes	1¾ yards	7598-N		
Fabric B	border, setting	1¾ yards	7602-K		
**Fabric C	blocks	¾ yard	7332-R		
3 Brights	blocks	3/8 yard ea.			
	7332-K1	7332-B1	7332-N		
12 Fat 1/4's	blocks	fat ¼ yard ea.			
	7597-B	7597-G	7597-R		
	*7598-B	7598-R	7600-B		
	7600-R	7601-B	7601-G		
	7601-R	7602-B	7602-R		
*Backing		3½ yards	7598-B		
**includes binding					

3 Brights Cut patches for 3 blocks from each:

Cut (9) squares 41/4", cut in half diagonally twice to make 36 quarter-square triangles

Cut (3) rectangles 25/8" x 67/8"

Cut (6) squares 25/8"

Cut (6) squares 23%", cut in half diagonally to make 12 half-square triangles

12 Fat 1/4's Cut patches for 1 block from each:

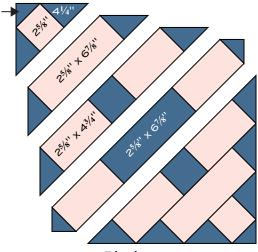
Cut (2) rectangles 25%" x 67%" Cut (6) rectangles 25%" x 434" Cut (2) squares 25%"

Backing Cut (2) panels 37" x 60", pieced to fit quilt top

with overlap on all sides

Making the Quilt

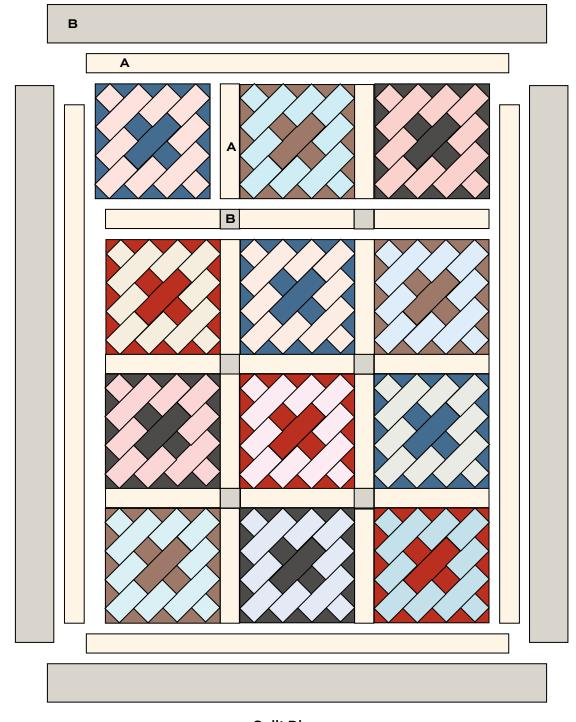
- 1. Referring to the Block diagram, sew bright patches to the light rectangles and squares to make rows. Press seam allowances toward the bright patches. Join the rows to make a block. Make 12 blocks.
- **2.** Referring to the Quilt Diagram, arrange the blocks in the order shown so blocks with the same bright fabric are positioned diagonally. Sew 3 blocks alternately with 2 sashes to make a block row. Make 4.
- **3.** Sew 3 sashes alternately with 2 Fabric B squares to make a sash row. Make 3. Join the rows in the order shown.
- **4.** Sew shorter Fabric A borders to the sides, and sew shorter borders to top and bottom. Repeat with Fabric B borders.



Block - Make 12

Finishing the Quilt

5. Layer the quilt with batting and backing and baste. Quilt in the ditch around borders and block patches. Bind to finish the quilt.




Quilt Diagram

Downton Abbey® The Downstairs



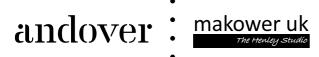
FABRICS BY KATHY HALL







All fabrics used in quilt pattern. Fabrics shown are 50% of actual size.



Free Pattern Download Available

1384 Broadway New York, NY 10018 Tel. (800) 223-5678 • andoverfabrics.com